





TQC-360°, THE CONCEPT OF DEFECT-FREE PRODUCTION AND WORKFLOW MANAGEMENT IS RENEWED WITH THE RANGE OF PRODUCTS CALLED "PLUS"

TQC-360° (360° TOTAL QUALITY CONTROL) is Grafikontrol's innovative modular platform, developed to offer printers a complete solution to guarantee quality.

Grafikontrol's TQC-360° concept is not limited to quality control for the printing and converting industry but extends by integrating into all stages of production (Industry 4.0), applications, processes and services.

Our 360° approach to the customer combines very high-performing products and excellent service.

The TQC-360° products integrate into any web application. Customers benefit from the modular design which allows them to start with the features they need and upgrade at any time.

The components that make up the TQC-360° line can satisfy any customer need. They can operate separately or together through a single operator interface if desired. Tailor made solutions can be designed to fit non-standard applications.

> INSPIRED BY TECHNOLOGY

Grafikontrol has been recognized as worldwide leading manufacturer of high performance equipment for the graphic industry for more than 50 years. We marry the best of high-tech components with the essence of Italian engineering to manufacture best of industry products with a heart "Made in Italy".





ALL GRAFIKONTROL SYSTEMS ARE DESIGNED TO BE CONNECTED TO EACH OTHER TO SATISFY THE "INDUSTRY 4.0"

OR SMART MANUFACTURING TRANSFORMATION PROCESS, FOR INDUSTRIAL AUTOMATION

PRODUCTS

- WEB VIEWING
- 100% INSPECTION
- IN-LINE SPECTRAL COLOR MEASUREMENT
- WORKFLOW & WASTE TRACKING
- REGISTER CONTROLS

APPLICATIONS

- PRINTING
- REWINDERS
- EXTRUSION
- FOLDING CARTON
- METAL DECORATION
- TEXTILE
- METALIZATION

TQC 360°

SERVICES

- REMOTE CONNECTION & ASSISTANCE
- LOCAL SERVICE
- SERVICE CONTRACTS
- 15 YEARS SPARE PARTS AVAILABILITY

PROCESSES

- GRAVURE
- FLEXO
- OFFSET
- DIGITAL
- EXTRUSION

> EFFECTIVE AND INNOVATIVE SOLUTIONS FOR HIGH QUALITY PRINTING

> TECHNOLOGICALLY ADVANCED PRODUCTS AND COMPREHENSIVE SERVICES FOR PERFECT PRINT

Grafikontrol develops and manufactures the most advanced and performing equipment with state-of-the-art solutions to ensure packaging converters the maximum in terms of quality control. The range of application of Grafikontrol systems is very wide: from conventional printing methods to digital on all substrates including metal printing, extrusion, lamination, textile and finishing.

A printing line equipped with Grafikontrol press controls can include 100% print/coating inspection, register control and inline color measurement in order to achieve perfect results for every process: grayure, flexo, offset and digital.

Inspection - During the different processes, defects are automatically detected and stored in a data base, the roll map files are then used to remove the defects during the finishing phase. **Register** - The print register control uses sophisticated algorithms to maintain accurate color to color register for the different press dynamic conditions.

Color - A dedicated spectrophotometer assures color consistency.

Additionally, Grafikontrol provides prompt and effective customer service via remote and local assistance backed by a post-sale spare part guarantee of 15 years. For more than 50 years Grafikontrol has been recognized as a leading solutions provider to the converting industry.

	GRAVURE	FLEX0	OFFSET	DIGITAL	LAMINATION / COATING	SLITTER / REWINDER
MATRIX PLUS	~	~	~	~		
MATRIX C/S	~	Y			~	
PARVIX	~	Y	~	~		
LYNEX PLUS	~	~	~	~	~	~
LYNEX C/S	~	~			~	
PROGREX PLUS	Y	Y	~	Y		
EASY TRACKER	~	~	~	~	~	V
CHROMALAB	~	~				
CR33-CR34	~	~			~	



WEB VIEWER & STATISTICAL PRINT INSPECTION



Using the latest camera technology, the system reproduces the image of the printed web with excellent quality at any production speed. The 16X zoom allows analysis of the print details down to the dot.

- Digital matrix camera with 9.6 Megapixels resolution assures great image quality and realistic color reproduction
- Four LED illuminator groups provide perfect light distribution for inspection on any kind of substrate, including metallized
- Multi-touch monitors guarantee fluency and ease of operation
- The menu driven interface gives the operator full control of the printing conditions
- Statistical inspection of the print with synoptic alarms when defects are detected
- Register presetting (Click&Drag© for CI flexo)
- Barcode verification
- ∆ Color monitoring
- Print repeat measurement and trend display

MATRIX C/S



> FRONT TO BACK DUAL CAMERA SYSTEM FOR INSTANTANEOUS REGISTER COMPARISON

This dual matrix camera system allows instantaneous display of front and back print for the real-time verification of top to bottom register. The system instantly shows the individual images of print side and cold-seal/coating side plus a precise top + bottom overlapped image for the evaluation of the register deviation.

- Continuous scanning of the entire print repeat, through data input of job specifications, print reneat and web width
- Manual and automatic camera movement on preset selected positions
- Camera positioning via icons on the multi touch screen graphic interface
- Real-time visualization of the front side (print), back side (cold-seal) and overlapping of both allowing detection of longitudinal and side register variations
- Optics and illuminators are custom made design to get the best performance on any kind of
- · Internet connection for remote assistance

PARVIX



SIMPLE&SMART WEB VIEWER



The system provides high performance and allows with its ease of operation to view printed images in real-time with magnification of the details up to the printing screen.

- "Full color" image processing on any type of substrate by using an RGB matrix camera
- Continuous scanning of the whole print repeat
- Up to 32 positions can be stored for the camera in the print repeat, with the possibility to differentiate zoom, iris and focus for each image
- Camera positioning via icons
- Manual and automatic camera preset in selected positions
- Internet connection for remote assistance






page 18

LYNEX Plus



> 100% PRINT INSPECTION



Your customer's demand for total control is satisfied by our 100% inspection. The LYNEX PLUS assures inspection of the entire print repeat, categorizing and storing every defect detected during production. The system provides this data in roll maps and generates production reports for subsequent analysis and workflow use.

- Real-time process analysis, the system operates at web speed up to 1000m/min with clear discrimination of defects by size and type
- The latest generation 8K-pixel RGB linear cameras allow you to detect defects up to 0.05 mm in size on printed or neutral substrates
- Alternatively, for simpler or cheaper applications, 8K-pixel "bilinear" cameras can be used
- Job reports and Waste management
- Integration with MATRIX PLUS area camera for detailed image investigation when needed
- Real-time display of the entire print repeat on a UHD wide screen monitor at any production speed

LYNEX C/S



> 100% INSPECTION FOR TRANSPARENT VARNISH, COATING AND COLD-SEAL



Inspection system to detect defects related to coating processes for varnish, lacquers and cold-seal.

- Clear discrimination of varnish or coating defects from the print ones
- Detection of defects by size and type
- Sensitivity adjustment for each type of defect
- Display of the defects map for each roll in process
- Quality reports for each printed roll
- Database containing 6 months of production
- Internet connection for remote diagnostics

c/s ®

PROGREX olus



COMBINATION OF 100% INSPECTION + WEB VIEWING



The inspection of a wide web is not optimal using only a viewer or a 100% system. Press operators need a tool that can guarantee them total quality control. The combination of line scan cameras (LYNEX PLUS) and area cameras (MATRIX PLUS) fully satisfies customer requirements for the entire process control.

- Full integration of LYNEX PLUS and MATRIX PLUS systems including their functions, all managed from a single operator interface
- Intuitive multi-touch screen gives quick and easy access to all components and functions
- The area camera and the 100% inspection work independently: the full web inspection is not compromised when press operator uses the area camera for viewing fine print details
- The Touch&View function moves the area camera to a desired position simply by touching a
 point on the print repeat display screen



6

EASYTRACKER



DEFECT TRACKING THROUGH VARIOUS **PROCESSES. WASTE MANAGEMENT & DEFECT REMOVAL**



Brand new and revolutionary defect coding system for the traceability of defects detected during the various production phases. With this system, the efficiency of the entire production process is increased as the data collected upstream allows the slitter (or any finishing process) to be automatically stopped for the removal of defects.

- Accurate tracking and localization of defects by synchronizing them to a variable code (synccode) printed by an ink-jet on the edge of the web
- · Each sync-code contains information relating to the job no., Reel no. and length of the reel being processed
- System applicable to any manufacturing process: extrusion, printing, lamination with connection to the slitters
- Removal of waste by a fully automatic stop in the finishing phase (slitter)

CHROMA LAB



> IN-LINE SPECTROPHOTOMETER



Provides real-time measurement and color information on start-up and during production.

It can read from either dedicated color patches or the image area itself.

- Provides real-time color measurements: spectral curves, ΔE, L*a*b* values, Density, Dot
- Uses a motorized traverse for automatic positioning on the color bars or directly on selected areas of the image
- The system provides an accurate match with all major brands of handheld spectro-devices
- Quick color matching: when the measured data is out of specification to the master, the values are sent directly to the ink room where a correction dose is formulated to bring the color back into tolerance

CR33-CR34



COLOR REGISTER CONTROL





> STATE OF THE ART WEB VIEWING SYSTEM AND STATISTICAL QUALITY CONTROL



MATRIX PLUS is the basic component of the TQC-360° family. Its primary function is to provide the highest image quality and zoom. The 9,6 Megapixel color digital camera combined with the new generation of high efficiency LED illumination allow snapshots of the running web with dot-sharp images from any printing process and substrate.

The powerful hardware and the new multitouch operator interface guarantee high performance, fast settings and quick operations. Intuitive graphics, similar to tablets, makes it easy to operate even for beginners.

The modular design offers the opportunity to configure the system as the customer wants: from a simple print viewer, MATRIX PLUS can be expanded with multiple functions and options to transform it into a highperformance device for print quality control.

The "full optional" version allows operators to detect the most common defects not visible to the human eye and to check the uniformity of the printing process.



CONFIGURABLE VIDEO CAMERA FOR ANY NEED

MATRIX PLUS is offered with a standard 3CCD digital color camera with 2064 x 1554 pixel (9,6 Megapixels), field of view 240mm x 200mm. In order to guarantee reliable image quality, each system is supplied with optical motorized zoom and a selection of illumination methods for the different substrates and features that the operator will encounter. Both systems use a 16X optical that allows analyzing critical areas of the image in extremely fine detail, down to the dot level.

ILLUMINATORS FOR INSPECTION ON **ANY SUBSTRATE**

With MATRIX PLUS, Grafikontrol is on our fourth generation of LED illumination. The new four-banked light modules are much more powerful and allow even light distribution for any substrate. Special attention has been given to the optics required to inspect metalized substrates (front printing or cold-seal). The LEDs ensure constant light over a practically unlimited lifetime.

MAXIMUM UPTIME WITH MINIMAL **EFFORTS**

The user-friendly interface associated with intuitive graphics and our multi-touch features ensure a fast learning curve and impressive immediacy in initial set-ups and adjustments during the job run. With simple finger gestures the operator easily selects screens or functions. The system operates with a multi-touch nonglare 24" HD 16:9 monitor.

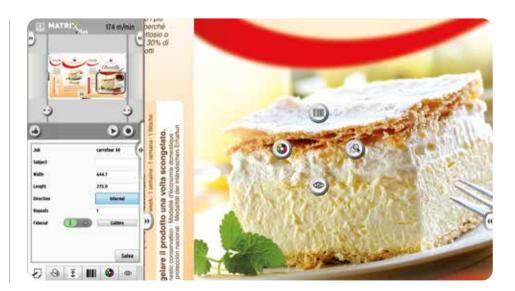


MULTI-TOUCH **OPERATOR** INTERFACE



> SYSTEM FUNCTIONS

- Continuous Scan: autoscan inspection of the entire print repeat.
- Stored Points: the camera moves to pre-programmed areas of the print.
- Image Stabilizer: the image on the screen, very often oscillating due to the web elongation, is stabilized thanks to sophisticated software algorithms.
- Print Repeat Tab: virtual reconstruction of the entire print repeat allows the operator to control the camera positioning.
- Split Image: allows a quick live/master comparison of the image.
- Quick-Zoom: "pinch-zoom" function allows a quick magnification of the image detail in the desired area.
- More Controls: the basic system can be expanded with additional software and features such as:
 - > Statistical Print Inspection
 - > Interactive Register@ "click&drag"
 - > Barcode Verification
 - \rightarrow Δ Color Monitoring to give complete control of color consistency during the print phase
- Total Quality Control: MATRIX PLUS can be easily integrated with the LYNEX PLUS 100% Inspection for a complete control of the production runs and maximizing the quality standards.
- Remote Support: the system is configured with a dedicated VPN connection for remote support by our trained technicians.



FUNCTION SELECTION

OPTIONAL FEATURES

STATISTICAL PRINT INSPECTION

- During the printing process the quality of the product can be affected by intrinsic or external factors that cause random flaws. A simple web viewing system is not sufficient to catch these defects, so continuous inspection of the printing is necessary in the modern and efficient production environment. With a single touch, MATRIX PLUS automatically starts the comparison of the live print with the stored reference image. The entire print repeat will be continuously inspected with pre-determined sensitivities and speed.
- The operator can set individual sensitivity for each type of defect according to the
 quality requirements. Each time a defect is detected the system will acoustically warn
 the operator displaying the relative image. The usual defects are ink splashes, print
 starvation, streaks, misregistration, color variation, hazing, scumming, washout, and
 foreign object contamination.



STATISTICAL PRINT INSPECTION

- During production, if the operator misses a defect because he was busy with other duties, he can recall the defect gallery screen. Here we picture the last 12 detected defects. For each defect the system stores data relative to type, size, position and time.
- Defect maps are automatically generated for each printed roll. The defects are represented with different shapes, sizes and colors according to the type and dimension. The roll maps are stored in a data base for immediate or future review.



DEFECT ANALYSIS

BARCODE **VERIFICATION**

- This software allows in-line inspection on 1D and 2D codes ensuring rapid intervention by the operator when any of the Barcode are out of standard tolerances. The area camera periodically verifies the Barcodes printed in different locations and the relative data are displayed on an overlay table. An alarm (red light) indicates out of tolerance from the reference as set by the operator according to job requirement.
- Each Barcode is inspected with particular accuracy according to ISO 15416 and ISO 15420 to guarantee readability when the product is scanned by Barcode readers.
- The classification for each scanned code is displayed in real-time. No special settings are required since the software automatically adapts itself to the codes direction, size and type.



BARCODE VERIFICATION AND GRADE



BARCODE SENSITIVITY ADJUSTMENT



Δ-COLOR MONITORING

- Maintaining the color during the printing for an entire run is probably the most critical task. In each printing method, colors can deteriorate/change due to: variation in printing pressure, viscosity, temperature, homogeneity of the substrate, variation in printing speed and ink transferring.
- The Δ-Color Monitoring performs a continuous comparison between the standard CIE L*a*b* values, acquired during printing, with those approved and mastered at the beginning of production.
- For each job the system allows up to 40 different camera positions for color measurement. The positions can be set for measurement within the image or from dedicated color patches.
- The ΔE tolerance is set by the operator according to job requirement. Individual tolerances can be set for each measuring point.
- An alarm indicates deviations from the reference values in ΔE. This gives the operator advance warning to adjust color before it reaches levels that could compromise the print quality.
- For every measurement, the color trend and the various deltas (Δ e CIE Lab, Δ e CMC, Δ L, Δ a, Δ b) are represented on color space graphics.



COLOR TOLERANCE SENSITIVITY ADJUSTMENT

DEDICATED ILLUMINATORS FOR SPECIAL APPLICATIONS

- Certain substrates or particular inks and varnishes (transparent, UV, cold-seal) are difficult to inspect with the standard illumination, therefore Grafikontrol designed special illumination methods that guarantee clear visualization of these difficult materials during the print run.
- Special illuminators can be supplied for specific purpose inspection or added to the standard illuminators for selection as needed.

SOLUTIONS FOR > PACKAGING

INTERACTIVE
REGISTER
/ REGISTER
PRESETTING
FOR CI FLEXO
PRESSES

- The Interactive Register © "click & drag" is the revolutionary function invented by Grafikontrol for CI flexo presses. Undoubtedly the best function that allows the preregistration of printing decks without dedicated marks. The function is mainly used during a job start-up, with the press stopped, in order to minimize waste.
- This software allows the operator to interact with the image displayed on the screen. A snapshot is taken of the printed image which contains all the colors to be corrected. As a reference, the operator can use the micro dots for the alignment of the plates (present in most of the jobs) or any print detail for each specific color. By simply touching the reference points, the system calculates the shift among the X-Y coordinates of all colors and performs all the corrections in few seconds.
- In the presence of dedicated register marks, the system performs the pre-register automatically without stopping the press and without operator intervention. This operation allows a further reduction of start-up waste.



INTERACTIVE REGISTER® "CLICK&DRAG"

PRINT REPEAT MONITORING

- This feature is highly important when you are printing extensible substrates and the length repetition of the product must be accurately controlled to avoid rejections during the post-press processes.
- The operator can set different tolerances according to type of substrate and product specifications. An instrument indicates the variations with respect to the preset value and a synoptic signal is activated when the print length exceeds the tolerance.

MATRIX C/S

➤ INSTANTANEOUS VISUALIZATION OF FRONT AND BACK (COLD-SEAL) PRINTING




MATRIX C/S is a dual camera system that allows instantaneous display of the front and back of the print for verifying the register overlap. The equipment is composed of two opposite digital monochrome matrix cameras (1,3 Megapixels) with fixed magnification which move synchronously on 2 cross beams, controlled by a single motor. The system is equipped with polarized optics with geometry designed on Grafikontrol specifications, particularly designed for the inspection of metallized substrates. The LED illuminators used on the MATRIX C/S system belong to the fourth generation, more performing and efficient, able to guarantee better light distribution on any substrate.

The combination of optics and lighting has allowed us to obtain the best performance in terms of visualization of the transparent lacquers, varnishes and cold-seal on any substrate. A special "image enhancement" feature improves image contrast on both sides of the web. The system instantly shows the image of the cold-seal superimposed and synchronized with the image of the front print for a precise evaluation of the out-of-register of the cold-seal.

"Out of register alarm" - It is a dedicated software (optional) that allows you to warn the operator when the register between front (print) and back (cold-seal) exceeds the set tolerances.





PRINT SIDE

COLD-SEAL / COATING SIDE



В


FRONT AND BACK IMAGE SUPERIMPOSED

MULTI-VIEW SCREEN

- · Continuous measurement of the entire print repeat, detection of longitudinal and transverse register variations.
- Manual and automatic preset of the camera in the positions chosen by the operator.
- Camera positioning through the use of icons on the multi-touch screen graphic interface.
- Internet connection for remote diagnostics.
- Real-time visualization of the front side (print), back side (cold-seal) and overlapping of both.



> SIMPLE&SMART WEB VIEWER




PARVIX, is equipped with a 1,3 Megapixel digital color camera that allows to display a 150x110mm field of view on a 24" multi-touch monitor. The high-brightness optics equipped with 10X motorized zoom combined with the newest generation of high efficiency LED illumination allow snapshots of the running web providing the operator with clear and dot-sharp images of all printing areas. The 10X motorized optic enables to display the printed images with magnification of the details to dot level.

The powerful hardware and the new HD multi-touch operator interface guarantees high performance, fast settings and quick operations. Intuitive graphics, similar to tablets, make learning operations simple and intuitive even for beginners.

PARVIX acts as a simple web viewer but the modular design offers the opportunity to configure the system as the customer wants.







INTERACTIVE REGISTER (CLICK&DRAG) SCREEN

- "Full color" image processing on any type of substrate by using a digital RGB matrix camera.
- Continuous scanning of the whole printing size, through data input of job specifications, print repeat and web width.
- Up to 32 camera positions storing with possibility to differentiate zoom, iris, and focus for each image.
- Camera positioning via icons on the multi-touch screen graphic interface.
- Manual and automatic camera preset in selected positions.
- Pre-settable zoom, iris and focus via multi-touch screen.
- Internet connection for remote assistance.
- The basic system can be expanded with Click&Drag Interactive Register© revolutionary function for flexo machines that allows performing pre-registration for all the printing deks without dedicated marks. The software allows the operator to interact directly with what is displayed on the screen, which is a snapshot of the image printed with all the colors to be corrected. The function is mainly used during a job make-ready, with the machine stopped, so as to minimize waste.



➤ 100% PRINT INSPECTION. THE GUARANTEE FOR TOTAL QUALITY CONTROL



In roll-to-roll packaging printing the demand for defect free product and tight regulations obligate printers to equip their presses with systems that can guarantee a total quality control. This avoids embarrassing situations with your customers that can result in costly reprints or monetary credits. LYNEX PLUS is a 100% print inspection developed by Grafikontrol to assure the total quality control during the printing process. The continuous inspection of the entire print repeat, with programmable sensitivities, allows the automatic detection of all print or substrate defects and a real-time evaluation of the production.

The immediate warning, when a flaw is detected ensures that the defective material is eliminated, optimizing the process and avoiding claims. The modular architecture, combined with powerful hardware and dedicated algorithms for image processing, make the LYNEX PLUS a flexible and easy-to-use instrument for inspection on gravure, flexo, offset and digital presses. It is possible to set quality standards based on customer needs and specifications. LYNEX PLUS can operate as stand-alone module in multiple processes, as a print or substrate inspection device, or in combination with the MATRIX PLUS.

HIGH SPFFD AND HIGH RESOLUTION LINEAR CAMERAS

LYNEX PLUS combines one or more 8K-pixel RGB linear cameras for an accurate real-time inspection of the entire web width at production speeds exceeding 1000 m/min. The hardware of this system has been designed to also work with 4K-pixel or bi-linear 8K-pixel cameras for applications on laminators, slitter machines, doctoring machines and narrow-web printing machines.

The information from the cameras is processed through powerful hardware to provide accurate and reliable image inspection. With an adequate configuration it is possible to inspect the printed surface for the detection of defects up to 0.1 mm or lower.



INDIVIDUAL DFFFCT **SENSITIVITY ADJUSTMENT**

REAL-TIME FULL PRINT REPEAT DISPLAY

LYNEX PLUS provides as standard the "real-time" display of the entire print repeat. Grafikontrol's dedicated image processor allows to displays the live image of EVERY REPEAT as a full web viewer on a 32" or 55" UHD monitor. The operator can analyze the print conditions on the whole web and immediately intervene as needed. When a defect is detected, its location is highlighted on the screen.

MODERN MULTITASKING USER INTERFACE

"Easy and efficient" are the best terms to describe the new LYNEX PLUS operator interface. Press operators will not struggle to learn how to use the system functions.

The gestures and actions are the same common ones used in smartphones and tablets. LYNEX PLUS is operated through a standard 24" HD 16:9 multi-touch screen. Operators can navigate from screen to screen by just touching or sliding the image.



> SYSTEM FUNCTIONS



- 1 PRODUCTION DATA
- PRINT REPEAT MONITORING
- BARCODE VERIFICATION AND GRADE
- Δ-COLOR MONITORING
- 7 ROLL MAP
- 6 HAZING

- 7 | COLOR DEVIATION
- 8 DOCTOR BLADE/STREAKS
- 9 INK SPOTS
- 10 INSECTS/FOREIGN MATERIAL
- COLOR MISSING/DRYING
- (12) | SENSITIVITY SETTING

SOLUTIONS FOR > PACKAGING






DIGITAL ZOOM

DEFECTS GALLERY AND DEFECT DETAIL

- Auto-scan: this brand-new function performs the same job as a matrix camera, allowing the operator to view the scanned areas with a pre-selected zoom magnification.
- Digital Zoom: 6X digital zoom allows the operator to digitally zoom on certain details over the entire print repeat by using the full print repeat monitor.
- Gallery of Defects: the chronological sequence of the defects and a scrolling function provide an easy evaluation of the process.
- Different Sensitivity Levels: the operator can define the sensitivity for each classification of defect according to the job specifications.
- Masking: undesired defects which cannot be removed from the printing, can be completely masked to avoid constant alarms.
- Job Report & Statistics: for the total traceability of waste the system produces a defect map for each printed roll showing in chronological order the defect, its coordinates and a visual image for the reviewer.
- PDF/LIVE Master Comparison: this software, used during a job make-ready, allows an easy and quick comparison of the live printing with the relative PDF pre-press file to check for any differences. The in-line comparison is of big help when printing different text languages or detecting engraving errors.
- Δ-Color Monitoring: through the live print repeat tab displayed on the multitouch screen the operator can easily select up to 24 points of measurement to monitor the color trend. The ΔE values are continuously updated and visualized.
- Barcode verification: this function is distinguished by its ease of use. It simultaneously finds and verifies all the Barcodes within the image (both 1D and 2D). The software automatically adapts itself to the code's direction, size and type and indicates if the code is out of tolerance from the reference. The software grades the Barcodes according to ISO 15416 and ISO 15420 specifications. This function requires that the LYNEX PLUS is supplied with a resolution ≤ 0,08 mm/ pixel.



STATISTICAL PRODUCTION DATA



Δ-COLOR MONITORING

LYNEX C/S

INSPECTION SYSTEM CONFIGURATION FOR TRANSPARENT VARNISHES AND COATING



LYNEX C/S is a 100% inspection system dedicated to detecting defects related to coating processes for varnish, lacquers and cold-seal. Equipped with 4K-pixel monochromatic linear cameras, the system allows the user to check the correct printability of varnish/lacquers and cold-seals, detect defects in the substrate and categorize them according to the different types and create individual reports for subsequent quality control.

The system is equipped with polarized optics designed on Grafikontrol specifications, particularly designed for the inspection of metallized materials.

The LED illuminators used on the LYNEX C/S system belong to the fourth generation, more performing and efficient, able to guarantee better light distribution on any substrate.

The geometry of the optics and illuminators combined with the detection angles of the cameras made it

possible to obtain the best performance in terms of visualization of the transparent lacquers, varnishes and cold-seal on any substrate. A special "image enhancement" feature improves image contrast on both sides of the web.

The LYNEX C/S can be integrated with the 100% LYNEX PLUS inspection system installed on the print side, improving the performance of "total inspection" (front + back) and offering real-time control of the job.

Both sides of the web are displayed individually on 24 "multi-touch monitors and, at the same time, the images for front and back side of the web are shown superimposed on a 32" or 55 "UHD monitor so as to have information in real-time on the quality of the job and on the front/back register. A special "image enhancement" feature improves image contrast on both sides of the web



VIEWING OF FRONT AND COLD-SEAL SIDE

- Fixed pixel resolution: 0.2x0.2mm run&cross direction.
- Digital zoom.
- Black and white image processing on any type of substrate through the use of 4096 pixel monochrome cameras.
- User-friendly graphics interface.
- Detection of defects by size and type.
- Sensitivity adjustment for each type of defect.
- Display of the defect map for each roll in process.
- Quality reports for each printed roll.
- Database containing 6 months of production.
- Connection to the company network for production management (optional).
- System can interface to the press using contacts to automatically control the waste devices.

 \rightarrow 23 \leftarrow

> INTEGRATED SOLUTION FOR 100% PRINT TOTAL QUALITY CONTROL



PROGREX PLUS is Grafikontrol's solution to achieve high-quality standards. The combination of the different technologies, linked to image processing algorithms, provides a complete and simple instrument to support the operator in controlling the printing. The solution combines two high-end technologies in one single system:

- LYNEX PLUS for the 100% inspection of the entire web with full print repeat display.
- MATRIX PLUS area camera for an accurate visualization of the details.

The parallel operation allows control of the printing process from a single user interface. The interactive functions between the two systems make PROGREX PLUS the most ergonomic inspection equipment on the market today.



SMART INTEGRATION FOR QUICK **OPFRATIONS**

The software offered with MATRIX PLUS and LYNEX PLUS are integrated into the PROGREX PLUS for a complete quality assurance package. Intuitive and modern graphics are combined with the multi-touch screen reducing the time for system set-up to only a few seconds.

Print Inspection, Pre-Register, Barcode Verification, Δ-Color monitoring, and PDF to Live Master Comparison, all are integrated into the system framework and can be immediately activated from a single operator screen.

COMBINED **OPFRATIONS** FOR BETTER INSPECTION

PROGREX PLUS uses the capabilities of the LYNEX PLUS 100% inspection and the MATRIX PLUS area cameras to give the printer the highest quality standard possible. In combination, the following functions developed by Grafikontrol are also available.

- Click and View: touching any point on the 100% Print Repeat monitor drives the area camera to the coordinates and zooms the image with a programmed magnification, speeding up the operation.
- Double Inspection: while the LYNEX PLUS operates on the 100% of the web with certain defect sensitivities you can set the MATRIX PLUS to higher sensitivity to inspect critical points (examples: logos, color tones, register). The defects are combined on the same roll map.
- Additional functions: while LYNEX PLUS operates on the 100% of the web, MATRIX PLUS can simultaneously perform the verification of barcodes, color variation and monitoring of the print repeat.

DEFECT TAGGING. REMOVAL AND WASTE **MANAGEMENT**

PROGREX PLUS provides two levels of waste management depending on customer requirements.

"Waste tagging" is the basic solution that automatically marks the waste portion on the substrate during the printing. The system provides a trigger output that can be used for any marking method selected by the customer such as flagging. spray nozzle, or inkjet. In folding carton printing this function can automatically activate the waste gate.



VIFW OF THE **ENTIRE PRINT REPEAT** IN REAL-TIME

EASYTRACKER

WASTE MANAGEMENT & DEFECT REMOVAL



EASY-TRACKER is the newest system for the coding and traceability of defects during the entire production process (printing, lamination, slitting).

The use of innovative hardware and software, entirely developed by Grafikontrol, allows an accurate removal of defects in the slitting phase.

In the first working process of the roll a variable code (sync-code) is printed with an INK-JET marker at regular intervals on the roll web edge; the sync-code contains the printed roll data: job number, roll number and footage.

Whenever a defect is detected by the 100% inspection system (PROGREX PLUS / LYNEX PLUS) its position on the web length is immediately paired with the closest sync-code. At the end of each produced roll the system generates a data-report containing all the detected defects and the sync-codes associated to them. The purpose of EASY-TRACKER is to track all the defects detected during the different processes (printing, coating lamination, etc.) and save them in a data file. An editing station allows the quality control to discriminate and filtering the different typologies of defects according to customers' requirements (criteria). After the editing phase, the roll moves to the final machining process where the selected defects will be removed.

With this innovative system you get:

- a) Increase in production speed.
- b) Increased efficiency of the entire process thanks to the automatic stops of the slitter, facilitating the elimination of defects.
- c) Guarantee of a finished product free from defects, avoiding complaints from end customers.

PRINTING **PROCESS**

DEFECTS ARE PAIRED WITH SYNC CODES



SLITTING **PROCESS**


DEFECTS ARE REMOVED FROM THE ROLL. SLITTER STOPS AUTOMATICALLY ON THE SYNC CODE PAIRED WITH THE DEFECT



- Size, shape and pattern of the sync-code are programmable.
- The size of one sync-code is 2-2.5 mm by 35-40 mm (w x h) and contains Job name, Roll Number and Meterage.
- The Ink Jet nozzle (to print the sync-code) is installed on a motorized bar and on the same bar is installed a sync camera that:
 - a) automatically detects the web edge (for auto alignment)
 - b) quarantees print repeatability and verifies the readability of the sync-code just printed.
- The sync-camera reads and transmits the sync-code information to the system in real-time for an accurate paring of the detected defects with the roll footage.
- The frequency in printing the sync-code is programmable (normally is one synccode every one or two print repeats).
- When a roll terminates the printing (or lamination) phase a label printer (supplied with the system) generates a label on which a univocal barcode is printed, containing all roll data.
- System is supplied with a dedicated editing SW to filter the undesired defects, only the selected ones will be removed by automatically stopping the slitter on the sync-code paired with the defect.

CHROMALAB

> IN-LINE SPECTRAL COLOR MEASUREMENT




During printing, the most common causes of color management issues arise from several factors: a doctor blade that wears, a plate or anilox that need to be replaced, variation in viscosity or ink concentration etc. When any of these components change over time, it will ultimately affect the color. It is well known that brand owners adamantly want harmonization of their colors across all substrates, applications and geographies, to communicate brand equity to consumers worldwide. For this reason, accurate color measurement during production is extremely important to ensure consistent, high-quality printing. The CHROMALAB, in-line color

measurement, allows precise color evaluation in real-time so that the operator can take immediate action to correct the color trend before it goes out of tolerance. Using an exclusive software, CHROMALAB analyzes the spectral variations in color measured on the print and makes the data available for a possible connection with an ink dosing system in order to be able to perform a correction of the ink formulation. CHROMALAB's in-line and continuous measurements provide more detailed and accurate color monitoring allowing for reduced start-up waste and reaching customer color standards much faster.



- Provides real-time color measurements: spectral curves, ΔE, L*a*b* values, Density, Dot Gain.
- Uses a motorized traverse for automatic positioning on the color bars or directly on selected areas of the image.
- The spectrophotometric sensor is aligned with an area camera to help the operator find the image/color patches to measure.
- The system provides an accurate match with all major brands of handheld devices.
- Measures up to 16 colors across the web; color measurement can be made on color patches (automatic pattern recognition) or directly from the printed image on any type of substrate.
- CHROMALAB has been designed to fit on flexo and gravure presses.
- Provides on line, absolute color values which are correlated with color measurements made off-line by the press quality assurance departments and/ or by the end customers.
- Charts & Graphs of color trends are stored for future evaluation and can be seen in real-time from remote location or tablets.
- The system provides data for a possible connection with an ink dosing system to be able to correct the formulation.



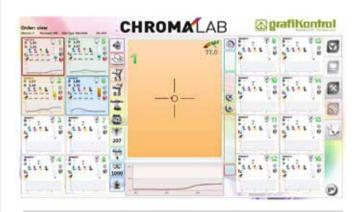
DENSITY



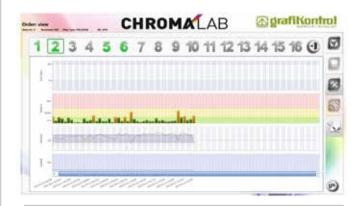
L*A*B* GRAPH



L*A*B* VALUES



MAIN OPERATOR SCREEN



HISTOGRAM TRENDS

CR33-CR34

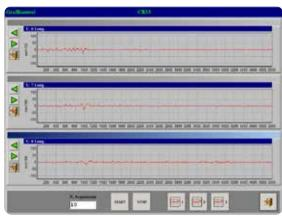
> COLOR REGISTER CONTROL SYSTEM FOR PACKAGING ROTOGRAVURE PRESSES



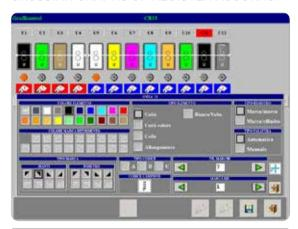
The CR33 - CR34 register control systems guarantee the highest accuracy and reduction of waste during all phases of production: make-readies, acceleration, and splices for both mechanical and e-shaft presses. The superior electronic technologies and dedicated software algorithms guarantee steady register between the colors for the entire press run resulting in maximum operator and press efficiency. CR33 and CR34 can be easily adapted to different printing processes (gravure,

flexo or offset). It can function on all registered printing units or as single control for a downstream station. The systems are designed to fit on new or existing presses and are adapted for in-line or tandem configuration presses. The fiber optics scanners are specially designed using high sensitivity RGB sensors which automatically adapt the amplification to detect very low contrast colors on any kind of substrate.

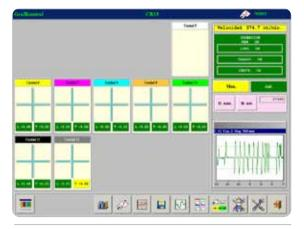




GAUSSIAN GRAPHS OF REGISTER ACCURACY



REGISTER TREND



SET UP SCREEN

• The hardware design allows the system to be adapted to the

customer requirements:

- > The CR33 comes with a cabinet to hold all the required electronic components in one enclosure
- > The CR34 is supplied as an integrated unit for new e-shaft presses
- The motorized scanners (designed for ex-proof areas) along with the "automatic-pattern-recognition", "mark-auto-search" and "mark-auto-centering" allow a fully automatic start-up without any operator intervention (with an initial scanner position tolerance of \pm 7 mm).
- The LED light source guarantees more than 100.000 hours of life (11 years). The 1 mm light spot allows mark size to be reduced to 3 by 3 mm.
- Various mark patterns and shapes can be programmed or selected from the library so that existing cylinders can be used.
- The "auto-preset" function, developed for electrical shaft presses, performs the cylinder phase presetting and guarantees completely automatic register start-ups.
- Real-time charts display the error trend and the production statistics. The system also provides an interface to the company network or external users for data sharing.

MAIN OPERATOR SCREEN

- The user-friendly touch-screen interface utilizes intuitive graphics and gestures to assure easy learning, fast set-ups and simple adjustments during the job run.
- Make-readies will be quicker with the job storage database, all the job parameter settings, such as press configuration, compensator preset and register tolerance can be saved and
- Specially designed software allows the system to control the insetting of pre-printed webs or for registration with downstream processes.
- When the register error exceeds the set threshold value, a visual and audible alarm is activated and a waste output signal is provided to mark or reject the product.
- The system provides various data output possibilities for diagnostics or reporting such as: real-time register trend streaming, out of tolerance trigger signaling, or spooling to an external printer port.
- The system is configured for remote support through a dedicated and secure VPN connection.

 \rightarrow 31 \leftarrow



WWW.GRAFIKONTROL.IT

GRAFIKONTROL SPA



Via Ludovico D'Aragona, 7 Milano, 20132 Italia Ph. +39 02 2100951 sales@grafikontrol.it

GRAFIKONTROL NORTH AMERICA

Slate Hill Business Center 3907 Hartzdale Drive, Suite 706 Camp Hill, Pennsylvania 17011 Ph. +1 717-850-9700 sales@grafikontrol.com